

American Standard

Pressure Balance Bath/Shower Trim with Double Ceramic Pressure Balance Cartridge

MODEL NUMBER:

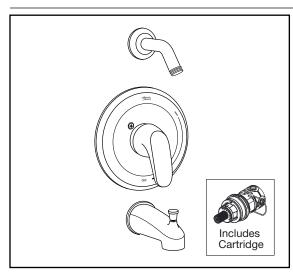
TRIM KITS:

- ☐ TU075508XH Colony Pro Bath/Shower Trim Kit with Pressure Balance Cartridge

 LESS showerhead. Lever handle. LESS valve body.
- ☐ TU075507XH Colony Pro Shower ONLY Trim Kit with Pressure Balance Cartridge

 LESS showerhead. Lever handle. LESS valve body.

For use with Flash™ Rough Valve Bodies



TU075508XH Bath/Shower Trim Shown

GENERAL DESCRIPTION:

Double Ceramic Pressure Balance Cartridge: Features one-piece design with ceramic discs and ceramic balancing spool. Includes integrated check valves and hot limit safety stop. Cartridge capable of back to back capability. Ceramic balancing spool maintains constant output temperature in response to changes in relative hot and cold supply pressure. Washerless ceramic discs provide smooth handle movement and are unaffected by harsh water conditions.

Trim: Features metal slip-on diverter spout. Wall valve trim with metal lever with RED/BLUE indicator ring.

PRDUCT FEATURES

One-piece cartridge: Simplifies installation and maintenance.

Double Ceramic Pressure Balance Cartridge:

Combination of Ceramic Disc Mixing Valve and a Ceramic Balancing Spool in a one-piece cartridge.

Ceramic Disc Mixing Valve: Assures a lifetime of drip-free performance and smooth handle operation.

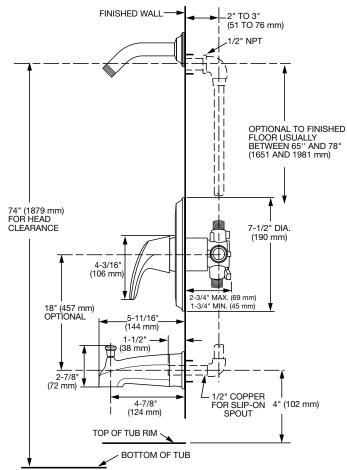
Ceramic Balancing Spool: Maintains a constant output temperature in response to changes in relative hot and cold supply pressure. Ceramic material is unaffected by mineral deposits and harsh water conditions.

Integrated Check Valves: Engineered to eliminate cross flow.

Adjustable Hot Limit Safety Stop: Limits the amount of hot water allowed to mix with cold. Reduces the risk of accidental scalding.

Comfort Zone: Offers a wider shower range to fine tune the desired temperature within the useful temperature zone

Back-to-Back Capability: Hot and cold can be reversed quickly and easily.



SUGGESTED SPECIFICATION

Shall feature double ceramic pressure balance cartridge. Cartridge is capable of back to back installation and shall feature integrated check valves to eliminate cross flow. Capable of meeting ASSE1016 @1.3gpm. Cartridge shall also feature hot limit safety stop. Fitting shall be: American Standard - Trim Kit Model # TU07550_XH.___ and Flash Valve Body Model # RU10 .

© 2020 AS America, Inc. 4/20



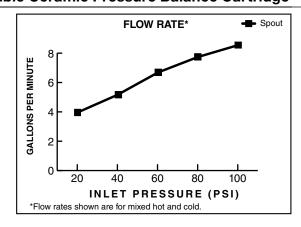
Colony® Pro

Pressure Balance Bath/Shower Trim with Double Ceramic Pressure Balance Cartridge

CODES AND STANDARDS

These Products meet or exceed the following codes and standards:

ASSE 1016 ASME A112.18.1 CSA B125.1 ANSI A117.1



| | | | | Finish Options | | |
|----------|------------|---|------------------|--------------------|--------------------------|------------------|
| A KITS * | Product | | | Polished Chrome | PVD Brushed Nickel | Legacy Bronze |
| | Number | Description | | 002 | 295 | 278 |
| TRIN | TU075508XH | Bath/Shower Trim Kit. Metal lever handle. LESS showerhead. Includes cartridge. LESS valve body. | | | | |
| | TU075507XH | Shower Only Trim Kit. Metal lever handle. LESS showerhead. Includes cartridge. LESS valve body. | (A) | | | |

^{*} TRIM & ROUGH MUST BE ORDERED SEPARATELY.

| DIES | Product Description | Without Screwdriver Stops | With Screwdriver Stops |
|-------|--|---------------------------------|------------------------------|
| BO | Rough Valve Body. Universal* inlets/outlets. | RU101 | RU101SS |
| VE | Rough Valve Body. Stub-out inlets/outlets for Press-Fit Fittings. | RU102 | RU102SS |
| VAL | Rough Valve Body. PEX inlets/Universal outlets for Crimp Ring PEX system (ASTM F1807). | RU107 | RU107SS |
| ИСН | Rough Valve Body. PEX Elbow inlets/Universal outlets for Crimp Ring PEX system (ASTM F1807). | RU107E | RU107ESS |
| ™ RO | Rough Valve Body. PEX inlets/Universal outlets for Cold Expansion PEX system (ASTM F1960). | RU108 | RU108SS |
| Flash | Rough Valve Body. PEX Elbow inlets/Universal outlets for Cold Expansion PEX system (ASTM F1960). | RU108E | RU108ESS |
| | Rough Valve Body. CPVC inlets/Universal outlets. | RU109 | RU109SS |

| TIONAL | Product Number | Product Description Deep Rough-In Kit |
|--------|-------------------|--|
| 95 | M970649-YYY0A | Deen Rough-In Kit |



Meets the American Disabilities Act Guidelines and ANSI A117.1 Requirements for the physically challenged.

PART OF LIXIL

© 2020 AS America, Inc. 4/20