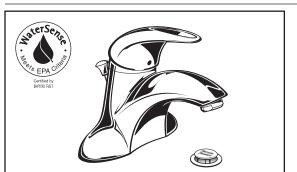
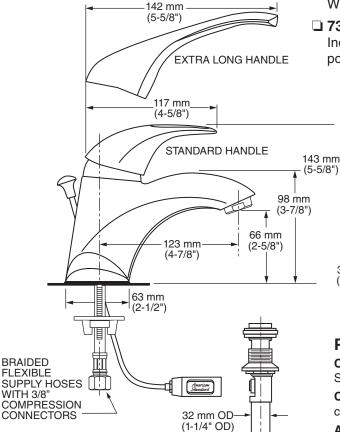
merican Standard

RELIANT® 3 SINGLE CONTROL LAVATORY FAUCET



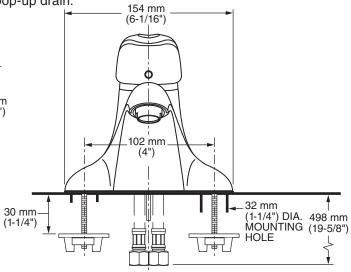


GENERAL DESCRIPTION:

All metal body with choice of metal lever, indexed metal lever handle or optional extra long lever handle. Washerless 47 mm ceramic disc valve cartridge with integral hot limit safety stop. Durable cast brass waterway. Braided flexible supply hoses with 3/8" compression connections. 20" (500 mm) long flexible stainless steel drain cable is pre-assembled to faucet body. Metal Speed Connect[®] drain body (on 7385.000 & 7385.008) with 1-1/4" (32 mm) tail piece. 1.2 gpm/4.5 L/min. maximum flow rate.

MODEL NUMBER:

- □ 7385.000 Reliant 3 Single Control Centerset Metal Speed Connect[®] pop-up drain. Metal lever handle.
- □ 7385.003 Reliant 3 Single Control Centerset Indexed metal lever handle. Grid drain. LESS pop-up hole.
- □ 7385.004 Reliant 3 Single Control Centerset Indexed metal lever handle. LESS drain & pop-up hole.
- □ 7385.007 Reliant 3 Single Control Centerset Indexed metal lever handle. LESS drain & pop-up rod. With pop-up hole.
- □ 7385.008 Reliant 3 Single Control Centerset Indexed metal lever handle. Metal Speed Connect pop-up drain.



PRODUCT FEATURES:

Cast Brass Waterway with Flexible Supply Hoses: Strong and durable. Less potential for leaks.

Ceramic Disc Valve Cartridge: Assures smooth, precise valve control and a lifetime of drip-free, maintenance-free performance.

Adjustable Hot Limit Safety Stop: Limits the amount of hot water allowed to mix with cold. Reduces the risk of accidental scalding.

Exclusive Speed Connect Metal Drain:

- Fewer parts. Installs in less time.
- No adjustments required seals the first time, every time.
- Flexible stainless steel cable installs effortlessly in tight spaces.

Lead Free: Faucet contains $\leq 0.25\%$ total lead content by weighted average.

Simple One-Person Installation: Faucet drops in from top. Quick spin nuts secure faucet in place.

SUGGESTED SPECIFICATION

Single control lavatory fitting shall feature an all metal body with metal lever handle. Shall feature a cast brass waterway with flexible hose connections. Shall also feature a washerless ceramic disc valve cartridge with integral hot limit safety stop. Shall also feature a metal drain body with stainless steel cable actuation. Fitting shall be American Standard Model # 7385.____.

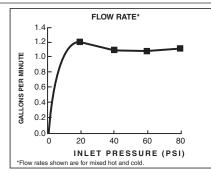
American Standard

RELIANT® 3 SINGLE CONTROL LAVATORY FAUCET

CODES AND STANDARDS

These products meet or exceed the following codes and standards:

ANSI A117.1 ASME A112.18.1 NSF 61/Section 9 and Annex G CSA B125.1



									Finish Options	
Proc	duct	uct						Polished Chrome	PVD Satin Nickel	
Num	nber	De	escription					002	295	
738	5.000	Re	liant 3 Single Control Centerset	. Metal lever handle. Metal Speed Connect® pop-up drain.						
738	5.003	.003 Reliant 3 Single Control Centerset. Indexed (Red/Blue) metal lever handle. Grid drain. LESS pop-up hole.								
738	5.004	LESS drain. LESS pop-up noie.								
738	5.007	LE	SS drain and pop-up rod. With p							
738	5.008		liant 3 Single Control Centerset tal Speed Connect pop-up drain	. Indexed (Red/Blue) metal lever handle. n.						
6	Meets the American Disabilities Act Guidelines and ANSI A117.1 Requirements for the physically challenged. PCA — Pressure Compensating			7385.000	7385.003	7385.004	7385.00	7 73	7385.008	
To m (ex.) *Mod	nodify a 2064 F0	prod 5101.	uct, add suffix after the 4th digit	• Metal Lever Handle • Speed Connect® metal drain	 Indexed (Red/Blue) metal lever handle LESS drain, LESS pop-up hole 	 Indexed (Red/Blue) metal lever handle LESS drain, LESS pop-up hole 	 Indexed (Red/E metal lever har LESS drain, LESS pop-up r With pop-up ho 	ndle • Indexe metal rod • Spee	ed (Red/Blue) lever handle d Connect drain	
AER	AERATOR MODIFICATIONS***			Parts Suffix**	Parts Suffix**	Parts Suffix**	Parts Suff	ix** Part	s Suffix**	
Drain Options	R		LESS pop-up drain; with hole and pop-up rod	XPR					_XPR	
Handle Options			Extra long handle	LH	LH	LH	LH		_LH	
Flow Control Options	0.5 gpm (1.9 Lpm) PCA* Spray			F05	F05	F05	F05		_F05	
	Vandal-Resistant 0.5 gpm/1.9 L/min. PCA Aerator		V05	V05	V05	V05	_	_V05		
	Vandal-Resistant 1.0 gpm (3.8 L/min.) PCA Aerator		F10	F10	F10	F10		_F10		
	Vandal-Resistant 1.0 gpm (3.8 L/min.) PCA Aerator		V10	V10	V10	V10		_V10		
	Vandal-Resistant 1.2 gpm (4.5 L/min.) PCA Aerator		V12	V12	V12	V12		_V12		
	Vandal-Resistant 1.5 gpm/5.7 L/min. PCA* Aerator		V15	V15	V15	V15		_V15		
	Non-Aerated Laminar 1.5 gpm/5.7 L/min. PCA Flow Outlet			L15	L15	L15	L15		_L15	
		Non-Aerated Vandal-Resistant 0.5 gpm/1.9 L/min. PCA Spray		V05	V05	See 7382.050	V05		_V05	
	2.2 gpm/8.3 L/min Aerator		F22	F22	F22	F22		_F22		