

BF1510

PB2 Pressure Balance Tub Shower System

SPECIFICATIONS



Components included

- 103604-110 * : Handshower
- 103608-110 * : Solid brass wallbar
- 101530-110 *: 60" flexible solid brass hose
- BF1523-110 * : 1/2" Pressure balance valve with diverter and decorative trim
- 102847-110 * : Wall outlet
- 103603-110 * : Tub spout

Colors (Finishes)

• Chrome: BF1510-110

Certifications

The specified model meets or exceeds the following standards;

ASME A112.18.1 / CSA B125.1





B125.1 A112.18.1 ADA

See the following sheets for the technical features of each component.

Installation Notes

This product must be installed following the installation instructions provided.

WARRANTY

Kalia Inc. guarantees all aspects of its products to be free of defects in material and workmanship for normal residential use. **Refer to the warranty included with the Kalia products for details**.





103604

STANDARD: handshower

SPECIFICATIONS

Features

- 83 mm (3 ½") diameter
- Water G½ male inlet
- Max. flow 9.5 L/min (2.5 gpm)
- Solid brass construction

Colors (Finishes)

• Chrome: 103604-**110**

Certifications

The specified model meets or exceeds the following standard;

ASME A112.18.1 / CSA B125.1



Packaging

- **Dimensions**: 255mm x 85mm x 80mm (10" x 3 3/8" x 3 1/8")
- **Volume**: 0.066 cu ft (0.0017 cu m)
- **Total weight**: 0.9 lb (0.4 kg)

Maximum flow rate

• 9.5 liters/min. (2.5 gallons/min.) at 80 psi

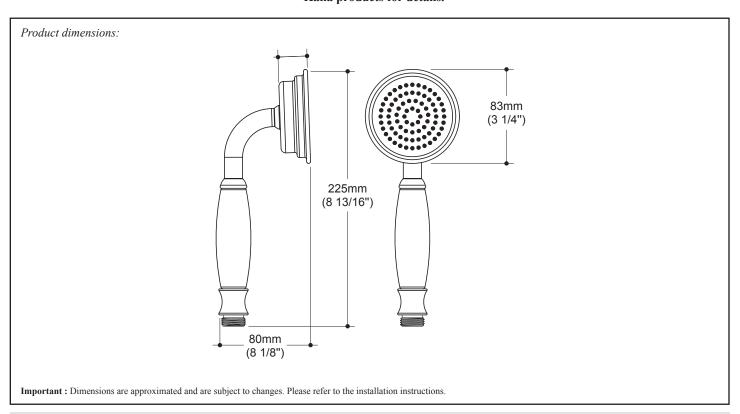


Installation Notes

This product must be installed following the installation instructions provided.

WARRANTY

Kalia inc. guarantees all aspects of its products to be free of defects in material and workmanship for normal residential use. **Refer to the warranty included with the Kalia products for details.**





1355, 2nd Street Sainte-Marie (Quebec) Canada G6E 1G9

T 418-387-9090 1-877-GO-KALIA (1-877-465-2542) F 418-387-9089

KaliaStyle.com f ② ♯ 描





BF1523

1/2" Pressure Balance Valve With Diverter and Decorative Trim

SPECIFICATIONS

Features

- No visible screws
- 1/2" male inlet NPT threaded or welded
- · Shut-off valves included
- Total adjustment of 19 mm (3/4"
- Support for better stability during installation included
- Can be installed back-to-back
- Push-button diverter with automatic reset
- · Solid brass construction

Colors (Finishes)

Chrome: BF1523-110

Certifications

The specified model meets or exceeds the following standards;

ASME A112.18.1 / CSA B125.1



Packaging

- **Dimensions**: 362mm x 184mm x 191mm (14 1/4" x 7 1/4" x 7 1/2")
- **Volume**: 0.45 cu ft (0.013 cu m)
- **Total weight**: 4.56 lb (2.07 kg)

Maximum flow rate

• 20 liters/min. (5.28 gallons/min.) at 60 psi

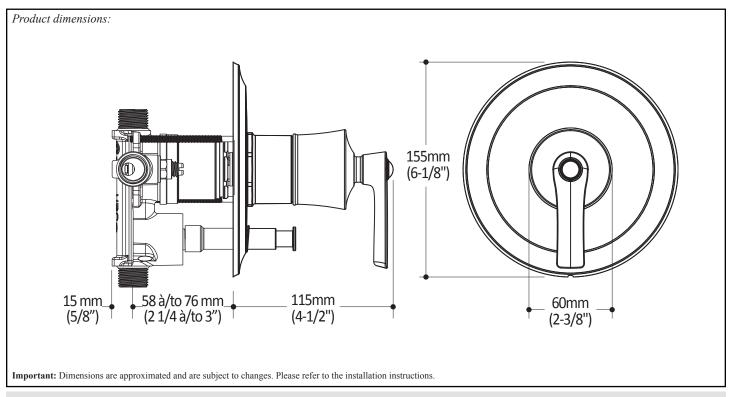


Installation Notes

This product must be installed following the installation instructions provided.

WARRANTY

Kalia Inc. guarantees all aspects of its products to be free of defects in material and workmanship for normal residential use. **Refer to the warranty included with the Kalia products for details**.





1355, 2nd Street Sainte-Marie (Quebec) Canada G6E 1G9 T 418-387-9090 1-877-GO-KALIA (1-877-465-2542) F 418-387-9089



103608

Wallbar for Handshower

SPECIFICATIONS

Features


- Total height of 650 mm (25 \(^{8}\))
- Locking system of 1/4 turn
- · Solid brass construction

Colors (Finishes)

• Chrome: 103608-110

Packaging

- **Dimensions**: 806mm x 197mm x 191mm (31 3/4" x 7 3/4" x 7 1/2")
- **Volume**: 0.039 cu ft (0.001 cu m)
- Total weight: 2.2 lb (1 kg)

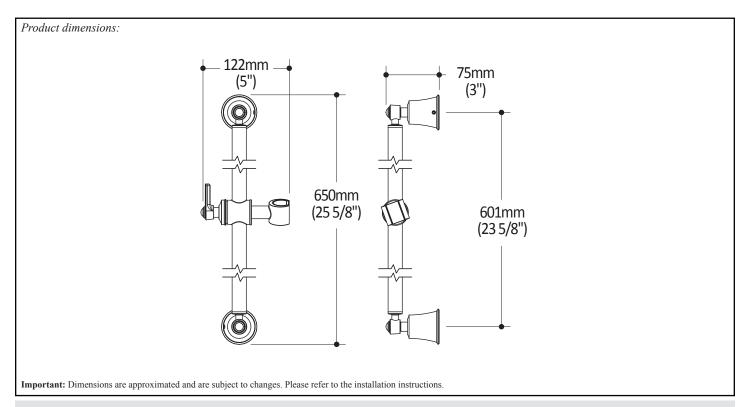


Installation Notes

This product must be installed following the installation instructions provided.

WARRANTY

Kalia Inc. guarantees all aspects of its products to be free of defects in material and workmanship for normal residential use. **Refer to the warranty included with the Kalia products for details**.





1355, 2nd Street Sainte-Marie (Quebec) Canada G6E 1G9 T 418-387-9090 1-877-GO-KALIA (1-877-465-2542) F 418-387-9089

KaliaStyle.com f ② ♯



102847 Wall Outlet

SPECIFICATIONS

Features

- Water 1/2" NPT (male or female) inlet
- Water G1/2 male oulet
- · Solid brass construction
- PVD finish (Physical Vapour Deposit): A high technology process that protects the surface finish for increased durability

Colors (Finishes)

• Chrome: 102847-110

Brushed Nickel PVD: 102847-120

Certifications

The specified model meets or exceeds the following standards;

• ASME A112.18.1 / CSA B125.1



Packaging

- **Dimensions**: 305mm x 117mm x 92mm (12" x 4 5/8" x 3 5/8")
- **Volume**: 0.12 cu ft (0.003 cu m)
- **Total weight**: 0.40 lb (0.18 kg)

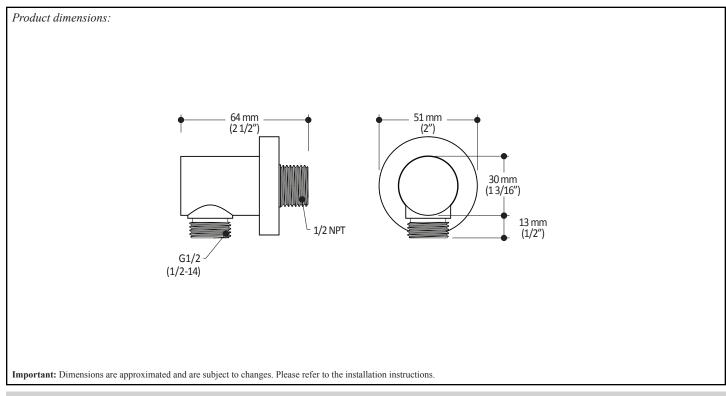


Installation Notes

This product must be installed following the installation instructions provided.

WARRANTY

Kalia Inc. guarantees all aspects of its products to be free of defects in material and workmanship for normal residential use. **Refer to the warranty included with the Kalia products for details**.



Kalia inc. 1355, 2nd Street Sainte-Marie (Quebec) Canada G6E 1G9

t. **1-418-387-9090 1 877 GO KALIA** (1-877-465-2542) f. 1-418-387-9089 www.KaliaStyle.com





103603 Tub Spout

SPECIFICATIONS

Features

- Solid brass construction
- Hidden water jet
- · High water flow
- 1/2" NPT female inlet

Colors (Finishes)

• Chrome: 103603-110

Certifications

The specified model meet or exceed the following standard;

ASME A112.18.1 / CSA B125.1



Packaging

- **Dimensions**: 305mm x 132mm x 82mm (12" x 5 3/16" x 3 1/4")
- **Volume**: 0.117 cu ft (0.0033 cu m)
- **Total weight**: 1.02 lb (2.25 kg)

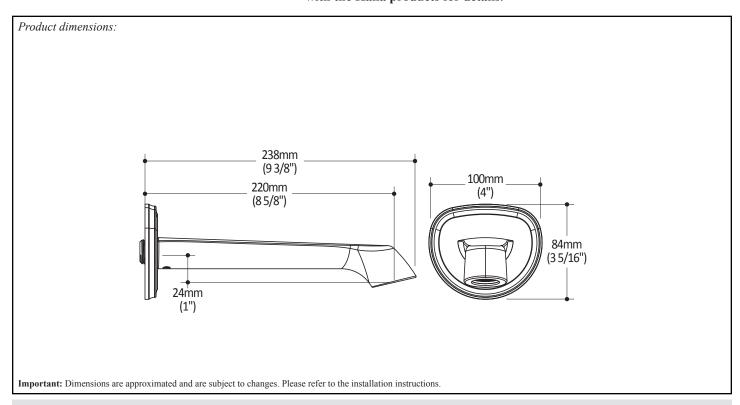


Installation Notes

This product must be installed following the installation instructions provided.

WARRANTY

Kalia Inc. guarantees all aspects of its products to be free of defects in material and workmanship for normal residential use. **Refer to the warranty included with the Kalia products for details**.





1355, 2nd Street Sainte-Marie (Quebec) Canada G6E 1G9 T 418-387-9090 1-877-GO-KALIA (1-877-465-2542) F 418-387-9089

KaliaStyle.com