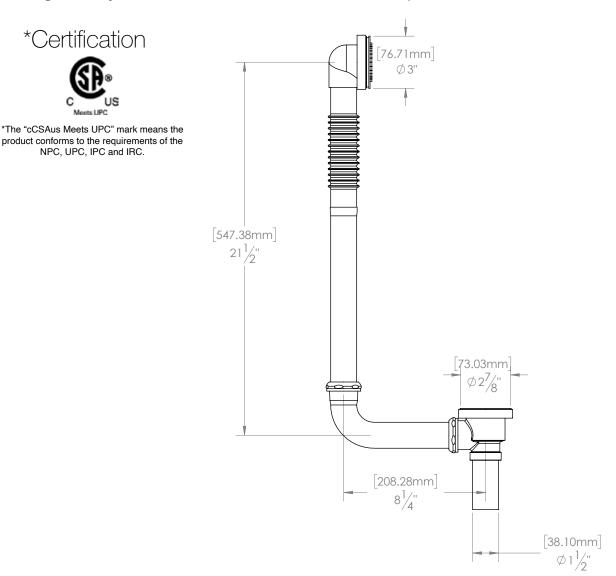


1-1/2" Direct Brass Bath Waste/Overflow - Extended

Project Name:	Fixture #
Project Number:	

Specification:

Direct style 1-1/2" Schedule Brass Bath Waste/Overflow Extended shall feature a Spin-on TiePlate, Corrugated adjustable Overflow tube, SlideOn™ Faceplate and Closure Mechanism.



Refer to Side B for Faceplate, Closure Mechanism and Finish options and suffixes.

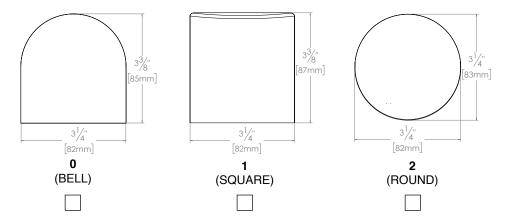
Oakville Stamping and Bending Ltd.

2200 Speers Road, Unit C. Oakville, ON. Canada. L6L 2X8. T. 905.827.0320 or toll free 1.877.314.6040 F. 905.827.6375 or toll free 1.877.827.6040.

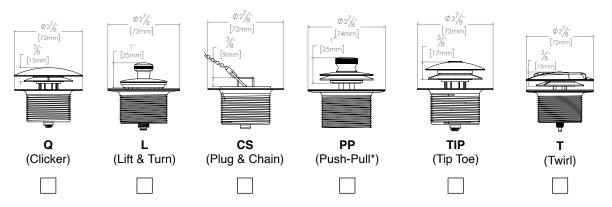
All rights reserved. OS&B™ reserves the right to change product specifications and material or discontinue models without notice.




SELECT FACEPLATE SUFFIX BELOW AND TRANSPOSE ABOVE:



SELECT CLOSURE SUFFIX BELOW AND TRANSPOSE ABOVE:



SELECT FINISH SUFFIX BELOW AND TRANSPOSE ABOVE (CHECK AVAILABILITY BELOW):



FINISH AVAILABILITY BY CLOSURE:

	ВСР	BN	BG	СР	LB	MBL	POLN	РВ	VB	W
Q - Clicker®	√	√	√	√	√	√	√	√	√	√
L - Lift & Turn		√		√				√	√	√
CS - Plug & Chain				√						
PP - Push-Pull				√						
TIP - Tip-Toe				√						
T - Twirl™		√		√						