







## BRIDGE FAUCET WITH CROSS HANDLES AND SIDESPRAY

Perrin & Rowe® Kitchen

U.4763X-2

## **FEATURES**

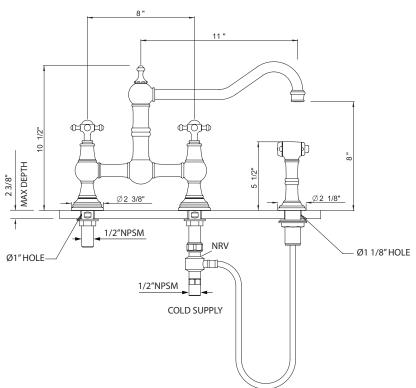
- Cross handles
- Brass construction
- 1/4-turn ceramic disc valves
- 11" reach swivel spout
- Insulated brass sidespray
- 2 3/8" max. installation depth on deck
- 1.8 GPM
- Cannot use any other deck or wall union
- Patented diverter system
- 8" centers
- Hot and cold mix at sidepray
- Cutout: min. 1 1/8" max. 1 3/8"

#### **COLORS/FINISHES**

- Polished Chrome
- · Polished Nickel
- · Satin Nickel
- English Gold\*
- English Bronze
- Satin English Gold\*
- Unlacquered Brass\*\*

#### **WARRANTY**

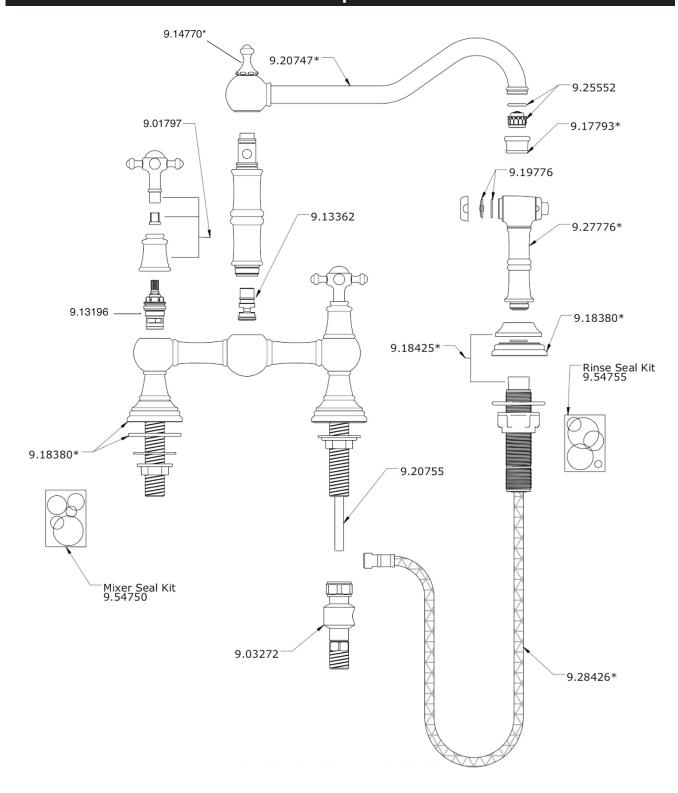
- Limited Lifetime
- (\*) 5-Year Limited Warranty
- (\*\*) No Warranty







## U.4763X Spare Parts



Consult your local House of Rohl showroom for additional information and specifications. For complete warranty details and a list of showrooms, go to houseofrohl.com

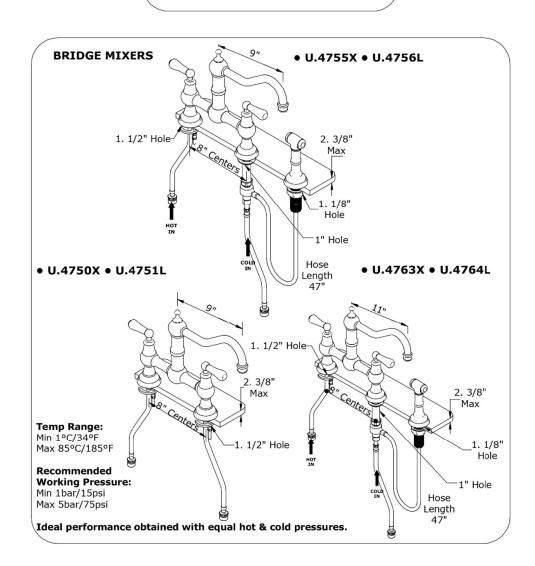






The Country Kitchen Collection

Installation & User Guide







The Country Kitchen Collection Installation & User Guide

Congratulations on the purchase of your Perrin & Rowe Kitchen Product. Correctly installed and with sensible care, this product will give you many years of trouble free service.

#### IMPORTANT INFORMATION

Before you proceed... We recommend you engage the services of a registered plumber to install this product.

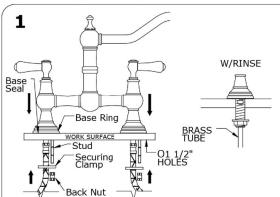
For ease of possible future servicing, we also recommend the fitting of conveniently placed isolating valves.

In addition to the guide below it is essential that the written information overleaf is carefully read and understood.

#### **Preparation Check Box for Installer**

Flush the plumbing system before installing the kitchen product.

Once unpacked remove Back nuts, Securing Clamp and Side Spray Connector ready for installation.



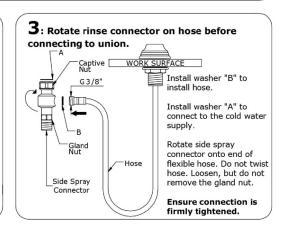
Ensure the mixer is orientated correctly, levers should rotate to point forward. After removing backnuts, place complete faucet through Ø1 3/4" holes at 7 7/8" centers (do not remove unions from body) - product is fitted with straight unions, distance must be exact. Secure mixer with a suitable faucet wrench.

The kitchen faucet with side spray is supplied with a brass tube protruding out of the bottom of the shank. Please be careful not to damage the end of this tube during installation.

If your mixer has a side spray please follow steps 2,3 & 4 to install correctly, otherwise please connect Hot & Cold water supplies to shanks.

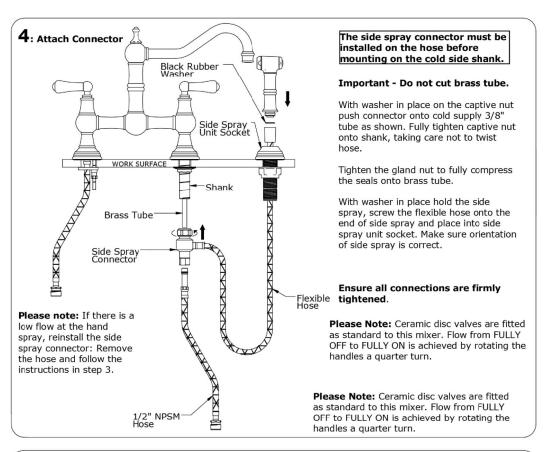
Ensure all connections are firmly tightened

#### 2: Install hose through deck escutcheon. Secure side spray unit socket in a WORK SURFACE suitable position using a faucet wrench. O1 1/8 SIDE SPRAY UNIT SOCKET Place flexible FIBRE hose through top of side spray unit socket as shown -BACKNUT in diagram. FLEXIBLE HOSE









#### **BEFORE USE**

- Carefully check the installation for leaks.
- If further building work is to be carried out in the vicinity, cover the tap with a plastic bag to avoid damaging the finish.
- Please ensure that the installation complies with local plumbing codes.

#### **CARE & MAINTENANCE**

Wipe down after use to avoid water spotting and mineral build up.

Occasional cleaning with warm soapy water, followed by a polish with a soft cloth is all that is required to keep the plated finish in good condition.

Do not use proprietary abrasive liquids, powders, or pads to clean the shower. Do not use any products with ammonia bleach or limescale remover. You will damage the plated finish and void your guarantee.





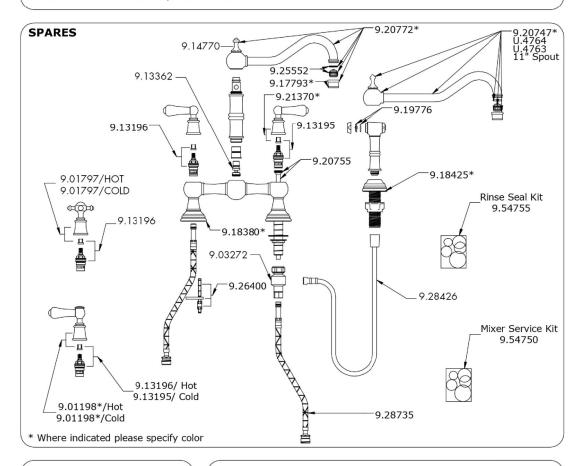
#### **ROHL WARRANTY POLICY**

All products supplied by ROHL carry warranties against manufacturing defects.

Perrin & Rowe products carry a Limited Lifetime Warranty.

ROHL LLC will provide free of charge, as its options, replacement part(s) or product (or a comparable alternative product) to replace those which have proven defective in materials or workmanship.

For full ROHL LLC WARRANTY please contact ROHL or visit www.rohlhome.com



# SPARE PARTS & SERVICE

Authentic Luxury for Kitchen and Bat 3 Parker Irvine CA 92618

(714) 557-1933 www.rohlhome.com Perrin & Rowe products are manufactured in the UK, using the latest technology and built to the highest quality standards.

We would like to thank you for purchasing a Perrin & Rowe product and take this opportunity to invite you to look at other luxury products by us. Please contact us to recieve our latest catalogue.

Perrin & Rowe is a registered trademark.

9007553U

Issue 6